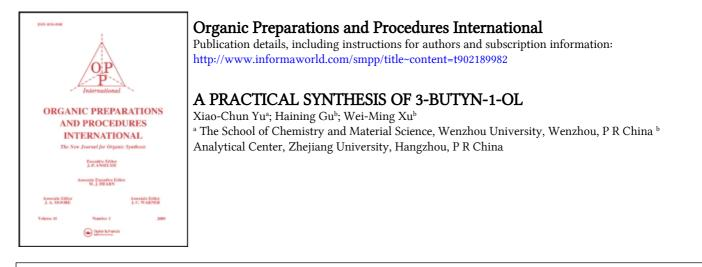
This article was downloaded by: On: *26 January 2011* Access details: *Access Details: Free Access* Publisher *Taylor & Francis* Informa Ltd Registered in England and Wales Registered Number: 1072954 Registered office: Mortimer House, 37-41 Mortimer Street, London W1T 3JH, UK



To cite this Article Yu, Xiao-Chun, Gu, Haining and Xu, Wei-Ming(2006) 'A PRACTICAL SYNTHESIS OF 3-BUTYN-1-OL', Organic Preparations and Procedures International, 38: 5, 467 — 469 To link to this Article: DOI: 10.1080/00304940609356437 URL: http://dx.doi.org/10.1080/00304940609356437

PLEASE SCROLL DOWN FOR ARTICLE

Full terms and conditions of use: http://www.informaworld.com/terms-and-conditions-of-access.pdf

This article may be used for research, teaching and private study purposes. Any substantial or systematic reproduction, re-distribution, re-selling, loan or sub-licensing, systematic supply or distribution in any form to anyone is expressly forbidden.

The publisher does not give any warranty express or implied or make any representation that the contents will be complete or accurate or up to date. The accuracy of any instructions, formulae and drug doses should be independently verified with primary sources. The publisher shall not be liable for any loss, actions, claims, proceedings, demand or costs or damages whatsoever or howsoever caused arising directly or indirectly in connection with or arising out of the use of this material.

OPPI BRIEFS

A PRACTICAL SYNTHESIS OF 3-BUTYN-1-OL

Xiao-Chun Yu[†], Haining Gu^{††} and Wei-Ming Xu^{*,††}

Submitted by (01/10/06)

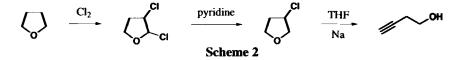
 [†] The School of Chemistry and Material Science, Wenzhou University Wenzhou, 325027, P. R. CHINA
^{††} Analytical Center, Zhejiang University Xixi Campus Hangzhou 310028, P. R. CHINA E-mail: wmxu@zju.cn

3-Butyn-1-ol is an important intermediate for the preparation of a number of natural products and for the synthesis of *fexofenadine*,^{1,2} a selective HI-histamine receptor antagonist widely used as an antihistamine. As part of our research program, we required an efficient method to prepare 3-butyn-1-ol. Though it is a simple and small molecule, a review of the literature, including patents, indicated the absence of an easily-performed synthesis. A summary of the main known procedures³⁻⁶ is shown in *Schemes 1* and 2.

Since lithium acetylide is much less reactive towards ethylene oxide than most other polar organometallic derivatives,⁷ its hydroxyalkylation in common organic solvents such as tetrahydrofuran or ether proceeds sluggishly; thus anhydrous liquid ammonia must be used as the most practical solvent to carry out the reaction which still required long times at low temperatures (*Scheme 1*).

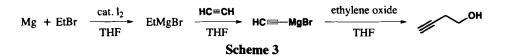
HC=CH $\xrightarrow{\text{Li}}$ [HC=CLi] $\xrightarrow{\text{ethylene oxide}}$ OH NH₃(l) Scheme 1

Although all the reactions in Scheme 2 may be carried out at room temperature, the use of pyridine and of sodium coupled with the lengthy sequence restricts its further development; in



addition, the overall yield is low. We now report an efficient one-pot synthesis of 3-butyn-1-ol from ethynyl Grignard reagent and ethylene oxide with the advantages of easy operation, good yield and facile recovery of the solvent (*Scheme 3*).

^{© 2006} by Organic Preparations and Procedures Inc.



We began our investigation by following the conditions described⁸ for the preparation of *n*-hexyl alcohol from ethylene oxide and *n*-butylmagnesium bromide. However, there was very little conversion when ethynyl Grignard reagent was used instead of *n*-butylmagnesium bromide to perform the reaction with ethylene oxide. Upon further investigation, it was found that the reaction temperature is the key factor and the yield of the desired alcohol increased to 75% when the reaction was carried out at 40°C; the major by-product was 2-bromoethanol, which can be destroyed by addition of aqueous sodium hydroxide easily.⁹

EXPERIMENTAL SECTION

Melting and boiling points are uncorrected. The purity of products was established on a Fuli GC-9790 gas chromatograph with FID, SE-30 capillary column (3.2 mm x 30 m). ¹H-NMR spectra were recorded on a Bruker 400 (400 MHz) instrument using CDCl₃ as the solvent with TMS as internal standard. Infrared spectra were obtained on an IR-408 instrument. All chemicals were reagent grade available commercially. Elemental analyses were performed on a Flash EA1112 instrument.

3-Butyn-1-ol.- In a 1 L round-bottomed flask, fitted with a stirrer, a separatory funnel, and a reflux condenser carrying a calcium chloride tube, was placed 13 g (0.54 mol) of magnesium turnings. A small crystal of iodine and a solution of 2 mL (2.42 g) of ethyl bromide in 400 mL of anhydrous tetrahydrofuran were added. As soon as the reaction started, the remainder of the ethyl bromide (54.5 g, 0.5 mol) in 100 mL of anhydrous tetrahydrofuran solution was added dropwise at such a rate that the mixture boiled continuously. The mixture was stirred for another 0.5 h and then cooled to -10° C. The separatory funnel was replaced by a fritted gas tube and ethyne (39.0 g, 1.5 mol) was bubbled for about 0.5 h (measured by weight difference from a small cylinder), while the temperature was kept below 10°C to give a pale purple solution. The temperature was then raised to 35-40°C and a solution of ethylene oxide (66.0 g, 1.5 mol) in 200 mL of anhydrous tetrahydrofuran, was added over 6-7 h. When the addition was complete, the mixture was stirred for another 2 h at 40°C. Evaporation of tetrahydrofuran gave a pale yellow solid which was treated with 1M hydrobromic acid. The mixture was extracted with ether (100 mL x 3) and the combined ethereal extract was shaken with 2M sodium hydroxide (100 mL) to remove 2bromoethanol, and dried over $MgSO_4$. Evaporation of the solvent gave a liquid which was fractionally distilled to afford 26.2 g (75%) of a colorless oil, bp. 125-126°C, lit.⁴ bp. 128-129°C in better than 95% purity by glc.

¹H NMR (CDCl₃): δ 2.05 (1 H, t, J = 2.8Hz), 2.46 (2 H, dd, J = 6.4, 2.8Hz), 2.55 (1 H, b), 3.73 (2 H, t, J = 6.4Hz).

Acknowledgment.- We thank the Natural Science Foundation of Zhejiang Province (No. Y405407) for financial support.

REFERENCES

- G. Castaldi, G. Barreca, and D. Magrone, US 20020198233 (2002); Chem. Abstr., 138, 4522 (2002).
- 2. S. H. Kawai, R. J. Hambalek, and G. Just, J. Org. Chem., 59, 2620 (1994).
- 3. H. D. Verkruijsse, and L. Brandsma, Synth. Commun., 21, 235 (1991).
- 4. F. Gerard, and P. Miginiac, Synth. Commun., 6, 461 (1976).
- 5. F. Kienzle, J. Organomet. Chem., 297, 149 (1985).
- Y. Ge, Z. Teng, L. Zhang, and X. Ding, Youji Huaxue, 8, 33 (1988); Chem. Abstr., 109, 169816 (1988).
- 7. L. Brandsma, Preparative Acetylenic Chemistry, Elsevier, Amsterdam, 1988.
- 8. E. E. Dreger, Org. Synth., Coll. Vol. 1, 306 (1941).
- 9. G. Schrumpf, W. Gratz, A. Meinecke, and K. Fellenberger J. Chem. Res., 162 (1982).

SYNTHESIS OF INDOLOSULFONYLUREAS, POTENT ACETOLACTATE SYNTHASE INHIBITORS

Submitted by (01/17/06)

Ye Zhang and Tianrui Ren*

National Key Laboratory of Biochemical Engineering, Institute of Process Engineering, Chinese Academy of Sciences, Beijing 100080 Graduate University of Chinese Academy of Sciences Beijing 100049, P. R CHINA e-mail: trren@home.ipe.ac.cn

Sulfonylurea is one of the four classes of herbicides which inhibit *acetolactate synthase* (ALS), a key enzyme in the biosynthesis of branched-chain amino acids in plants.¹ However, a common problem is that sulfonylureas sometimes harm the plants or the next stubble crops